Aeropuertos Argentina 2000

Th

Disclaimer

This presentation has been prepared and issued by Aeropuertos Argentina 2000 S.A. ("AA2K", "AA2000" or the "Company") solely for your information. By attending the meeting and viewing this presentation, you agree to be bound by the following limitations. For the avoidance of doubt, references to the Company shall be deemed to include any successor thereto.

This presentation does not constitute or form part of any offer or invitation to sell or issue, or any solicitation of any offer to purchase or subscribe for any common shares or any other securities of the Company, nor shall it or any part of it, nor the fact of its distribution, form part of or be relied on in connection with any contract or investment decision relating thereto. This presentation does not constitute a recommendation regarding the securities of the Company.

This document and its contents are confidential and may not be further copied, distributed or passed on, directly or indirectly, to any other person or published or reproduced directly or indirectly, in whole or in part, by any medium or in any form for any purpose.

Neither this document nor any part or copy of it may be taken or transmitted into or distributed in or into, directly or indirectly, the United States, its territories or possessions or Canada. Any failure to comply with these restrictions may constitute a violation of US or Canadian securities laws, respectively. The distribution of this document in jurisdictions other than U.S. or Canada may also be restricted by law, and persons into whose possession this document comes should inform themselves about, and observe, any such restrictions.

This document is not an offer of securities for sale in the United States or elsewhere. The Company's common shares have not been registered under the United States Securities Act of 1933 (the "Securities Act") and may not be offered or sold in the United States unless they are registered under the Securities Act or pursuant to an exemption from, or in a transaction not subject to, the registration requirements of the Securities Act.

The information in this presentation has not been legally verified by the Company, its advisers or any other person and may be subject to updating, completion, revision and amendment and such information may change materially. This presentation speaks at the date hereof. No representation or warranty, express or implied, is or will be made by or on behalf of the Company, its advisers or any of their respective directors, officers or employees, or any other person as to the accuracy, completeness or fairness of the information or opinions contained in this presentation and any reliance you place on them will be at your sole risk. In particular the market data has been obtained by the Company from third party sources. Whilst the Company has compiled and extracted the market data, it can provide no assurances of the accuracy and completeness of such information and take no responsibility for such data. The Company is under no obligation to update or keep current the information contained in this presentation and any opinions expressed in it are subject to change without notice. None of the Company, its advisers or any of their respective members, directors, officers or employees nor any other person accepts any liability whatsoever for any loss howsoever arising from any use of this presentation or its contents or otherwise arising in connection therewith.

Statements, beliefs and opinions contained in this presentation, particularly those regarding the possible or assumed future or other performance of the Company, industry growth or other trend projections, are or may be forward looking statements, beliefs or opinions and reflect the Company's current expectations and projections about future events and are subject to risks and uncertainties that may cause actual results to differ materially. By their nature, forward-looking statements involve a number of risks, uncertainties and assumptions that could cause actual results or events to differ materially from those expressed or implied by the forward-looking statements. These risks, uncertainties and assumptions could adversely affect the outcome and financial effects of the plans and events described herein. These risks and uncertainties include, among other factors, changing business or other market conditions and the prospects for growth anticipated by the management of the Company. These and other factors could adversely affect the outcome and financial effects of the plans and events described herein. As a result, there can be no assurance that projected results or developments will be attained and you are cautioned not to place undue reliance on such forward-looking statements. The Company, its advisers and each of their respective directors, officers and employees disclaim any obligation to update the Company's view of such risks and uncertainties or to publicly announce the result of any revision to the forward-looking statements made herein, except where it would be required to do so under applicable law.

By attending the presentation to which this document relates you will be taken to have represented, warranted and undertaken that: (i) you have read and agree to comply with the contents of this notice, including, without limitation, the obligation to keep this presentation and its contents confidential and (ii) you will not at any time have any discussion, correspondence or contact concerning the information in this presentation with any of the directors or employees of the Company or its subsidiaries nor with any of its suppliers, customers or partners without the prior written consent of the Company.

Highlights

-







PASSENGERS BY YEAR (2019)

OF 56 TOTAL AIRPORTS IN ARGENTINA



EMPLOYEES (as of June 2023)

+90%

35

COMMERCIAL AIR TRAFFIC IN ARGENTINA



DOLLAR-LINKED REVENUES



New Departure Terminal – Ezeiza Airport

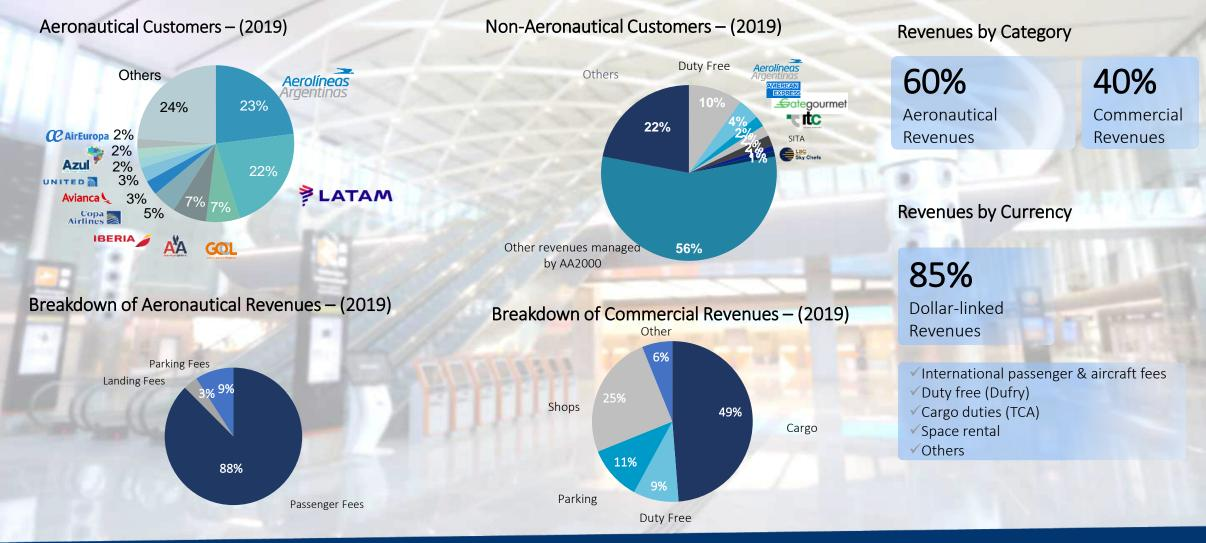


230M USD total investment 2,500 employees involved 50,000m² overall dimension Fr 12,000 m² main hall access 4,000 m² to immigration security checkpoints ST 100% renewable energy supply F 150 check-in counters Self check-in kiosks 24 self-baggage drop

http://bit.ly/3zDdXeJ

Aeropuertos Argentina 2000

Diversified Client base and Revenue mix

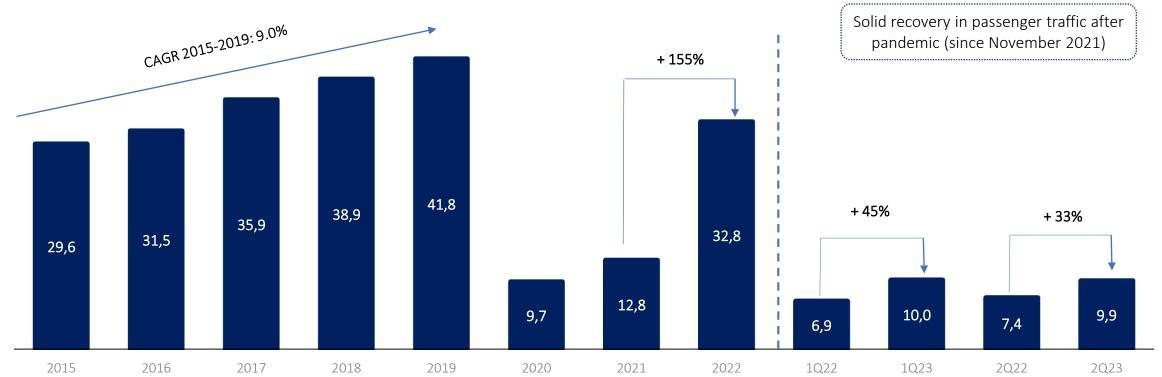




Total Passenger Traffic Evolution



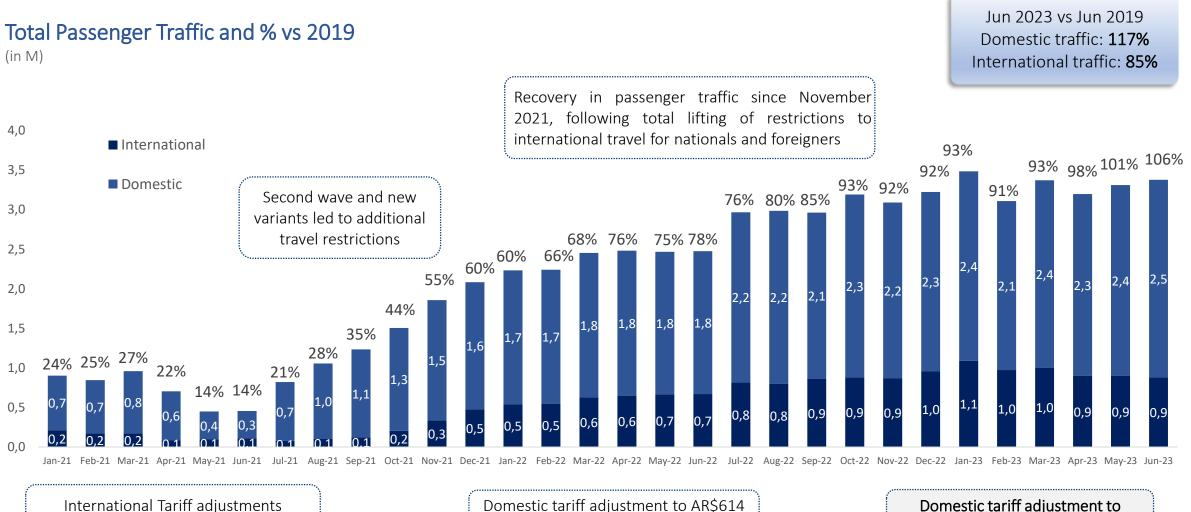
(M Pax)



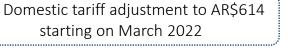


Passenger Traffic: Monthly evolution

to US\$57 starting on March 2021 (+12%)



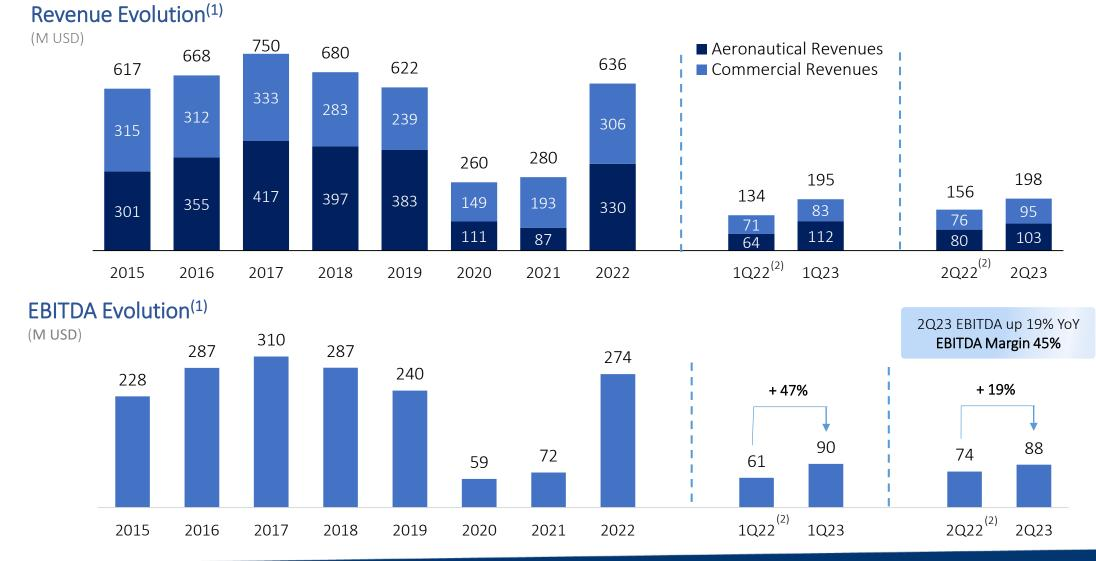
Domestic tariff adjustment to AR\$1,100 starting January 28th 2023







Revenue & EBITDA Evolution





Aeropuertos Argentina 2000

Solid Improvement in Operating and Financial Metrics

					(
Results ⁽¹⁾	2Q22	3Q22	4Q22	1Q23	2Q23
International Passenger Traffic	1,982 k -38,6% vs 2Q19	2,471 k -27,6% vs 3Q19	2,695 k -19% vs 4Q19	2,951 k -20% vs 1Q19	2,557 k -18% vs 2Q19 +29% vs 1Q22
Cargo volume (Tn)	47 k -13% vs 2Q19	44 k -17% vs 3Q19	47 k -26% vs 4Q19	44 k -22% vs 4Q19	47 k -14% vs 2Q19
Revenues	\$155 M ⁽²⁾	\$172 M	\$174 M	\$195 M	\$ 198 M
Adj. EBITDA	\$74 M ⁽²⁾	\$75 M	\$64 M	\$90 M	\$ 88 M
Cash & Equivalents	\$213 M	\$142 M	\$144 M	\$158 M	\$170 M

1) All figures shown in this presentation exclude the impact of IAS29.

2) According to rule IFRS 15, Revenues and EBITDA benefitted from the recognition of revenues and a bad debt recovery from the national carrier, for ~ \$5M and \$14M respectively



10-year Concession Extension, between 2028 to 2038



Signing ceremony of the agreement to extend the Concession. November 30, 2020. AA2000 President Mr. Martín Eurnekian, AA2000 Founder Mr. Eduardo Eurnekian, and President of Argentina Dr. Alberto Fernandez, together with members of Ministry of Transport and ORSNA

- Agreement to extend the Concession, as provided for under the concession agreement.
- Strengthens long-term sustainability of the concession, preserving the economic equilibrium (16.45% IRR in real terms, unlevered) until 2038
- Establishes a **CAPEX program** for expansion projects of approx. \$500 M (+VAT), in two phases
- Establishes the **redemption of the preferred shares**, to be credited towards the Capex commitment
- **Passenger tariff increases** granted in 2021 for international pax, and in 2022 for domestic pax



AA2000 main Investments



Posadas Runway and new lighting system (October 2022)




Ezeiza New Passenger Terminal for Departures (April 2023)



Bariloche New Passenger Terminal (July 2022)



Santa Rosa Runway and taxiways repavement (Nov- 2022)



San Rafael Runway and lighting system (April 2023)



Resistencia Runway and taxiways repavement (May2023)





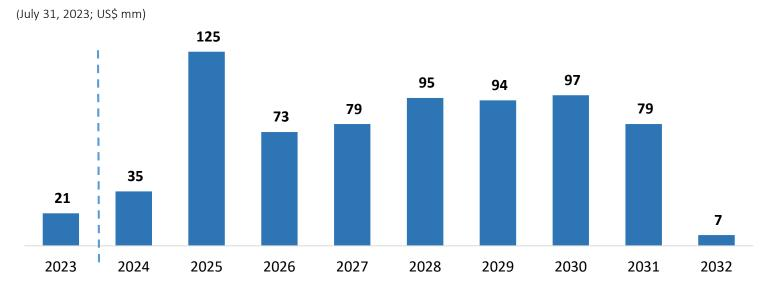
Financial position & Debt profile

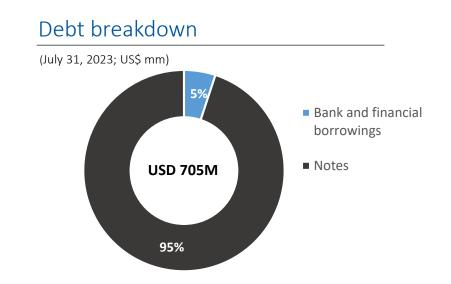
Financial Debt Overview

Improved Liquidity Position and Debt Maturity Profile

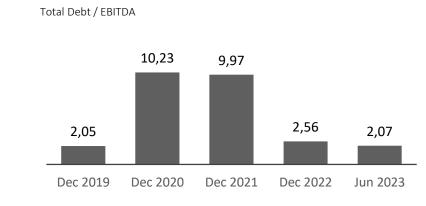
- ✓ In July 2023 the Company fully prepaid Class III notes for a total amount of \$30.4 million.
- Payment was made by the issuance of \$ 25.0 million Class X dollar-linked note in the local market, with a 24-month maturity at a 0% interest rate, and additional Class IX notes for a total of \$ 2.7 million.
- Class X notes were subscribed with Class III notes at an exchange ratio of 90.6%. Issue price was 110,65%. Additional Class IX notes were issued at a price of 119%.

Principal payments schedule





Leverage Evolution





Financial Debt - Breakdown by instrument as of Jul 31, 2023

Instrument	Currency	Interest Rate (%)	Maturity	Outstanding (\$M)
International Bonds				421,4
Series 2017	USD	6,9%	Feb-27	18,8
Series 2020	USD	6,9%	Feb-27	67,7
Class I Series 2021	USD	8,5%	Aug-31	272,9
Class IV	USD	9,5%	Nov-28	62,0
Dollar-linked Local Bonds				251,8
Class X	USD	0,0%	Jul-25	25,1
Class V	USD	5,5%	Feb-32	138,0
Class VI	USD	2,0%	Feb-25	36,0
Class VII	USD	0,0%	Jul-25	20,0
Class IX	USD	0,0%	Aug-26	32,7
Bank Loans and Overdrafts				31,4
Syndcated Bank Loans	USD	8,5%	Nov-24	13,3
Offshore Loan ICBC	USD	SOFR+7,9%	Oct-25	10,0
Ciudad Bank	USD	6,0%	Nov-23	2,0
Provincia Bank	USD	7,0%	Jun-23	0,7
Citibank Overdrafts	ARS	76,0%	Nov-24	4,2
Import Financing ICBC	USD	12,9%	Sep-23	1,2
Total Debt				704,6
Cash and equivalents				172,3
Argentine Pesos	ARS		37%	64,3
Hard US Dollars (sitting in Argentina)	USD		63%	108,0



532,3



Closing remarks

AA2000 In Summary




Largest Airport Operator in Argentina (+90% of total country airport traffic). Barriers to entry and no competing hubs.

Deep Operating Know-How Driving a Successful Business Model (over 20 years, operating 35 airports).

High Growth Potential from Macro and Industry Growth. Remaining concession term of 15 years, after a 10-year extension approved in December 2020.

Solid Financial Position with Strong and Predictable Cash Generation.

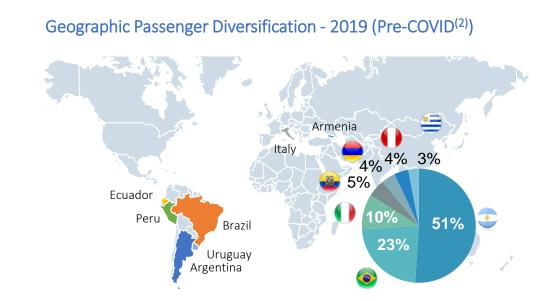
Experienced Management Team with a Long-dated Track Record and Strong Commitment from our Shareholder

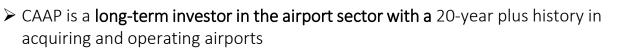


CAAP: Main Shareholder with Proven Track Record

Corporación America Airports: Reputable Sponsor with Proven Track Record

Corporacion America Airports (NYSE: CAAP) is the largest private airport concessionaire globally based on the number of airports






- Owns the concession and operates a premium and diversified airport portfolio in 3 continents (LatAm, Europe and Asia)
- > Revenues are primarily linked to hard currencies such as the US Dollar and the Euro
- Airport portfolio includes hubs, long-haul, regional, tourist and national networks with different types of concession agreements and regulatory regimes
- > Proven track record in in all aspects of the airport industry
- Experienced leadership team



Concessions by Country ⁽³⁾			Concession				
Country	Airports	Concession	Start Date	End Date	PAXs 2019	PAXs 2020	PAXs 2021
Argentina	35	AA2000	1998	2038	41.8	9.6	
Argentina	1	NQN	2001	2026	1.2	0.3	13.3
Argentina	1	BBL	2008	2033	0.4	0.1	
Italia	1	TA (SAT)	2006 (2014)	2048	5.4	1.3	2.8
Italia	1	TA (ADF)	2003 (2014)	2045	2.9	0.7	
Brasil	1	INF, ASGA	2012	2040	2.3	1.2	12.3
Brasil	1	INF, BSB	2012	2037	16.7	7.9	
Ecuador	1	TAGSA	2004	2031	4	1.4	2.5
Ecuador	1	ECOGAL	2011	2026	0.5	0.1	
Uruguay	7	PDS	2003	2053	2	0.5	0.5
Uruguay	1	CAISA	1993 (2008) (2019)	2033	0.2	0.1	
Armenia	2	AIA	2002	2032	3.2	0.8	2.4
	53				80.6	24.0	33.8

Note: (1) Excluding IFRIC 12. (2) 2020 figures affected by the pandemic. Passengers decreased to 25.2mm (70% lower than in 2019). Argentina and Brazil were also the two most relevant countries by number of passengers in 2020, representing 39% and 36% of total, respectively. (3) 2019, 2020 and 2021 figures have been adjusted to reflect the discontinuation of the Peru business in 2021, for comparison purposes.



IR Contact Gimena Albanesi Email:galbanesi@aa2000.com.ar Phone: +5411 4852-6411